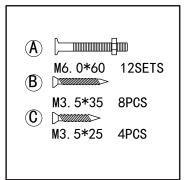
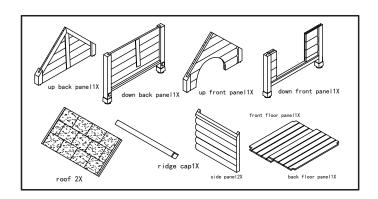
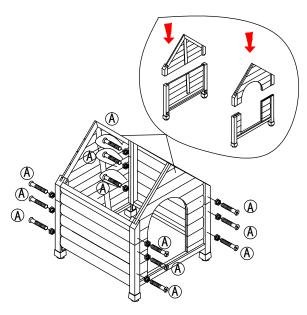
## DOG HOUSE ASSEMBLY INSTRUCTIONS

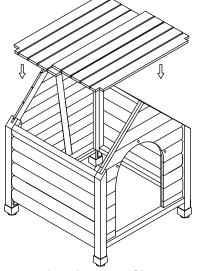




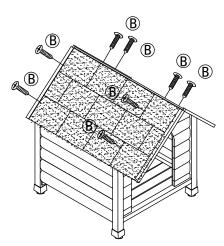
## Simple Set-Up



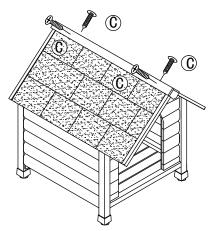
step 1 : secure the front, back and side panels with screws A.



step 2: put in the two floor panels.



step 3: attach the roofs with screws B.



step 4: secure the ridge cap to the roof with scews C.